# How to Revise

A parent's guide

Plan, Prepare, Achieve Folder

GCSE COMBINED SCIENCE REVISION PROGRAMME 2022

Date Week beginning	In lessons	6 Mark Mornings	After school 3.15pm - 4pm 4pm - 4.45pm	Resources	Exams			
Monday 14th March	WTM	Tuesday's - Biology  Wednesday's - Chemistry  Thursday's - Physics	Tuesday - Biology (H), Chemistry (F) Wednesday - Chemistry (H), Biology (F)	Seneca learning	Mock Exam Dutes Physics 22nd March			
Monday 21st March	Paper 2 Mock Preparation		Independent revision	Free Science	Biology 23rd March Chemistry 25th March			
Monday 28th March	Paper 2 Mock Preparation		Independent revision or individuals can seek help if needed	lessons Primrose Kitten	Examinations			
Monday 4th April	Paper 1 Revision				Biology Paper 1			
Eas	Easter Holidays - revision activities will be published nearer the time.							
Monday 25th April	Mock Exam Feedback		Tuesday - Biology (H), Chemistry (F) Wednesday - Physics (H), Physics (F)		Biology Paper 2 1h 15m 15th June 2020 am Chemistry Paper 1 1h 15m 27th May 2020 am			
			Tuesday -		Chemistry Paner 2			

GCSE ENGLISH REVISION PROGRAMME 2022

Date Week beginning	In lessons	After school  Thursdays 3pm—4pm	Resources	Additional Information
Monday 14th March	Jekyll and Hyde Walking Talking Mock	Jekyll and Hyde Unseen Poetry P&C poetry	RRC Riteriza in good value	Examination Dates
Monday 21st March	Year 11 Mock Exams	An Inspector Calls P&C poetry Jekyll and Hyde	Mr Bruff has good advice on Youtube: https://www.youtube.com/channel/ UCM2vdqz-74HAuzhpFuRY8w	<b>Wednesday 18th May</b> English LANG paper 1
Monday 28th March Monday 4th April	Language exam prep—P1  Language Exam prep—p2	All Literature texts— choose the one you feel you need the most help with.	Good advice and other resources here: - https://guizlet.com/en-gb/content/ gcse-english-literature	Wednesday 25th May
Eas	Easter Holidays Suggested			English LIT paper 1 (AIC/JS H/P&C)
Monday 25th April	Final preparation—mixture of Lit and Lang activities in lessons.	Macbeth  Jekyll and Hyde		Wednesday 8th June
Tuesday 3rd May	Final preparation—mixture of Lit and Lang activities in lessons.	An Inspector Calls P&C Poetry	Snap Revision guides are cheap (around £3 from amazon) and are good value.  Make sure you get AQA ones.	English LIT paper 2 (McB/Unseen Poetry)
Monday 9th May	Final preparation—mixture of Lit and Lang activities in lessons.	Creative writing  Answering Q4 Lang p1 (Evaluation)	CGP are worth looking at for revision cards—more pricey at around £7 per lit text.	Friday 10th June
Monday 16th May	Exams begin—see dates.	Answering Q4 Lang p2 (comparison)		English LANG paper 2

Key dates

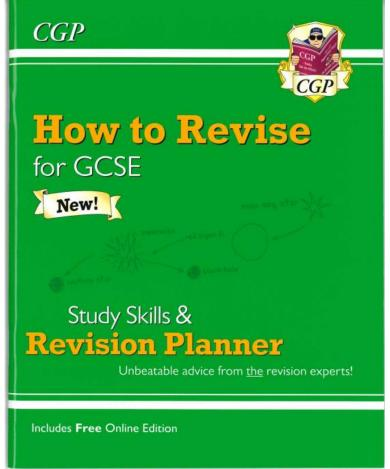
Direct your child to the topics / paper being covered or expected to be covered that week

Revision sessions - with targeted revision topics

Resources specific to the subject

Encourage your child to use this information when planning their weekly timetable.


### CGP - How to revise for GCSE Guide

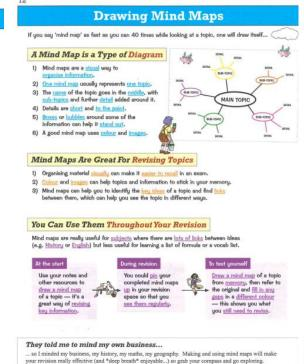


All students received a guide in assembly prior to their Nov/Dec Mocks

Within the guide is lots of fantastic tips on...

- Motivation / procrastination
- Organisation & planning
- Setting targets
- Coping with stress
- Revision techniques





#### Underneath is a memory journey which uses my walk to school to remember them: 4. Locarno Treatico 1925 2. Geneva Protocol 1924 5. Kellogg-Briand Pact 1928 nemory but you still need to learn the topics they're about in depth 3, Dawes Plan 1924 6. Young Plan 1929 6 Landmark Statue Landmark: Zebra crossing 2 Landmark Bus stop Info: Locamo Treaties 1925 Infa: Young Plan 1929 Link: Treating a zebra to 25 lock Infor Geneva Protocol 1924 Link: Planning 29 young sta Link: 24 GPs waiting for a bus Landmark: Yellow flats Info: Dawes Plan 1924 Infix Washington Conference 192 lefo: Kellogg-Briand Pact 1928 Link: Washing 21 conifer trees This show you how the links can be made — the <u>different parts</u> of the sentence <u>link together</u> so that your mind can <u>recall</u> the <u>information</u>.

Now if only I could remember where I put my passport...

Plan each journey carefully and go over it until you don't make any mistakes. Keep it simple though or you

might confuse yourself - washing 24 zebras because they are boxes of yellow GPs won't get you any marks.

The Memory Journey

Here are the names and dates of some historical agreements that were made in the 1920s.



**Step 1:** Determine the 'non-negotiables'

List all the activities that you love doing during the week and the things that you just don't want to compromise on. Then you should nominate a time that you would most likely allocate to these activities. For example, a list might look like this:

Basketball: Mondays, 6pm - 7:30pm and Sundays 2pm - 4pm

Xbox: Tuesdays and Thursdays, 7pm - 8pm, Weekends 3pm - 6pm

Seeing friends: Weekends, 11am - 6pm

Netflix: Mondays and Wednesdays, 7:30pm - 9:00pm

Social media: Daily, 5pm - 6pm

Work shift: Saturdays, 10am - 2pm

**Step 2:** Put in the fun stuff first

Once you have identified all the leisure and extra-curricular activities, the next step is to put those activities into the study timetable (click on the timetable above to access a digital version).


**Step 3:** Put study in the gaps

The gaps are the times that you can study in. If you don't have any blank spaces left over, perhaps it's worth thinking about what activities you can remove.

Month:	Weeks to	Weeks to go:			
Time:	8-8.30am	3-4pm	4-5pm	5-6pm	6-7pm
Monday		English		Swimming	English Recap / past papers
Tuesday	Science in LHUB	DT - revision			
Wednesday				Science - Seneca Learning	Work
Thursday					
Friday		RE revision			Xbox
Saturday	10-11am	12-1pm	1-2pm	5-6pm	6-7pm
Sunday	Rugby Tra	aining			

Your Revision Timetable

### Where to find past papers




#### Find papers Subject English Qualification GCSE Specification English Language (8700) Series All available series All available series November 2018 November 2018 June 2018 Paper 1: Insert November 2018 (124.1 KB) November 2017 Paper 1: Mark scheme November 2018 (670.0 KB) Paper 1: Question paper November 2018 (516.2 KB) June 2017 Paper 2: Insert November 2018 (1.0 MB) Specimens Paper 2: Mark scheme November 2018 (391.1 KB)

#### June 2018

Paper 1: Insert June 2018 (120.2 KB) Paper 1: Mark scheme June 2018 (342.3 KB) Paper 1: Question paper June 2018 (297.9 KB) Paper 2: Insert June 2018 (120.6 KB) Paper 2: Mark scheme June 2018 (382.3 KB) Paper 2: Question paper June 2018 (268.3 KB)

Paper 2: Question paper November 2018 (273.6 KB)



as a powerful woman.

how Shakespeare presents Lady Macbeth in this speech Shakespeare presents Lady Macbeth in this speech whole. Thakespeare presents Lady Macbeth in the play as a whole.

Information

The marks for questions are shown in brackets.

AO4 will be assessed in Section A. There are 4 marks availa

30 marks for answering the question. AO4 assesses the follow

and sentence structures for clarity, purpose and effect, with ac. 01

The maximum mark for this paper is 64.

There are 30 marks for Section B.

## Command words for each subject

English Lang
English Lit
Science
Maths

History

Geo

French

Spanish

**Business Studies** 

Enterprise marketing

**ICT** 

Computer science

PΕ


Know the meaning of command words

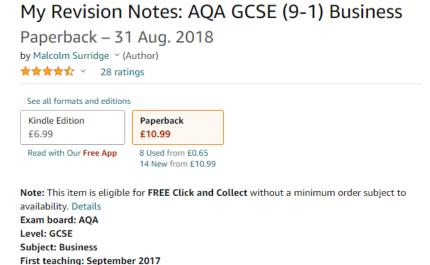
Do you know the difference between **state**, **describe**, **explain** and **suggest**?

Examples of command words with "pupil friendly" explanations:

- State Give a simple answer such as a correct term or name.
- **Describe** Give detail about what happens, where is happens and when is happens. If it is "describe a graph", give numbers and data from the graph.
- Explain Give detail about how and why it happens. Use specific key terminology within the topic/subject.
- Suggest Come up with an idea based on what you have learnt (do not panic you may not know the answer the examiner just wants you to apply your knowledge).

### Revision Guide & Flash Cards





Officially linked revision guides use higher tier terminology & exam questions

First exams: Summer 2019



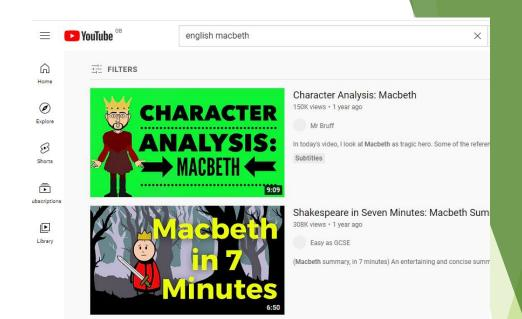
Flash cards

Each one starts off with quick questions to warm you up, followed by harder questions to get your brain into top gear.

### Online Revision

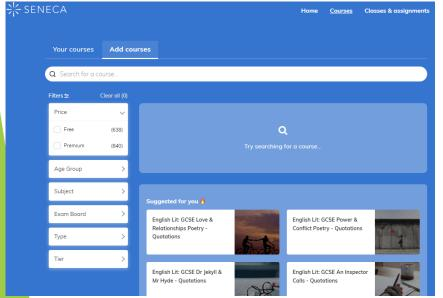
Online vision can be very useful for

- Accesses videos to help re-explain and clarify previous learning.
- Recapping and consolidating learning
- Retesting and identifying gaps

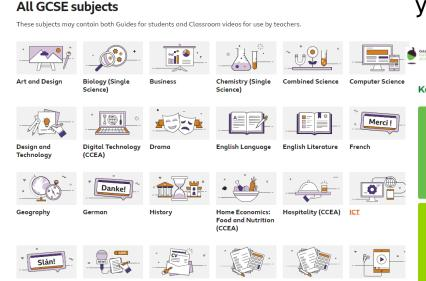


YouTube
have
videos and
resources
for
different
subjects &
text.

https://app.senecalearning.com

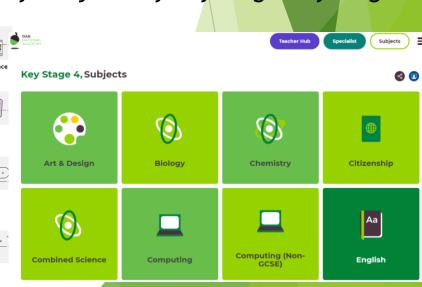


https://www.bbc.co.uk/bitesize



and Work (CCEA)

https://classroom.thenational.acaden y/subjects-by-key-stage/key-stage-4



## Seneca Learning

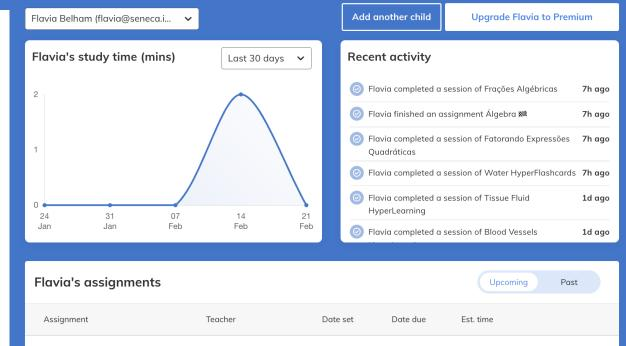
School name

https://senecalearning.com/parents



All they need to do is sign up (for free) and connect their account with their kid's account (for free).

You can see the resources, hours, knowledge recall scores.



https://www.youtube.com/watch?v=M0tv5hxTpB4

# Achieving well in the exams



# DO'S&DON'TS



Eat well
Sleep well
Check key terms, quotes or definitions
Use your own revision notes
Set your alarm clock
Have breakfast
Keep hydrated
Find a space to study
Believe in yourself!

Skip meal times
Stay up late
Read the text book
Get up late – avoid rushing
Arrive late for the exam
Forget breakfast
Compare your preparation with others
Convince yourself you will fail